

# Dear Manager,

We understand that you require furniture that not only meets the needs of your team but also provides a comfortable and functional work environment. We appreciate the hard work you put in every day, and we want to help make your work life easier and more comfortable.

Our range of furniture is designed specifically for professionals like you, who need sturdy, reliable furniture that can withstand the demands of a busy workplace.

Our chairs are ergonomically designed to provide maximum support for those long hours spent at a desk, while our desks and storage solutions are tailored to meet the specific needs of any environment.

We recognise that space can be at a premium in an office, which is why we offer a range of space-saving solutions that don't compromise on functionality or style. Our furniture is designed to be flexible and modular, making it easy to configure your workspace to meet the changing needs of your team.

We also understand, that you need to make every penny count. That's why we offer affordable solutions that won't break the bank, without compromising on quality or style. Our furniture is built to last, so you can be sure that your investment will provide value for money for years to come.

Everyone deserves a comfortable, functional workspace, and that includes you. So why not take a look at our range of office furniture today and see how we can help you create a space that works for you.

Sincerely,

# The Centric Team

PS. Our advisors can provide free advice about what furniture will work in your space

# CONTENTS Task Seating 03 Multi-purpose Seating Heavy Duty Seating Training & Conference Tables 14 Everyday Bench Desking 16 Everyday Desking 18 Sit / Stand Desking 20 Multi-purpose Tables Modular Storage 23 Cabinets & Units Filing 25 Lockers 26



# FIVE or TEN YEAR WARRANTY ON ALL PRODUCTS

# TASK SEATING



The CEN101-202 chairs are a popular choice as the classic entry level task chair, proven through their quality, durability and comprehensive range of variations and options.

CEN101-202 are available with two different mechanisms, including a Permanent Contact Back (PCB) and an Independent Seat and Back mechanism (ISB). CEN101-202 features two back size options, height adjustable or fixed arms. The CEN101-202 ranges include a draughtsmans chair.

A new addition is the CEN101 mesh - the essential task chair fitted with an eyecatching mesh back. The mesh back is ergonomically shaped, and height adjustable.

The CEN101 MESH can be specified with a PCB or ISB mechanism. Options such as the polished aluminium base give the chair the appearance and feel of a top of the range chair.





**CEN101P MESH** 

# CENP101

Task chair PCB

#### CENR<sub>101</sub>

Task chair ISB

#### **CEN101P MESH**

Mesh back chair adjustable arms PCB

#### **CEN101R MESH**

Mesh back chair adjustable arms ISB

#### **CENP101AA**

Task chair adjustable arms PCB

# **CEN 202**







#### **CEN P202**

Task chair no arms PCB

#### **CEN R202**

Task chair no arms ISB

#### **CEN P202D**

Draughtsmans chair no arms PCB

#### **CEN R202 COMP**

Task chair fold down arms Seat slide pump up lumbar

#### Accessories CEN 101, CEN 202 & CEN 404

Ring arms Pump up lumbar
Adjustable arms Satin base
Fold down arms Polished base
Seat slide Soft tyre castors

# **PROACTIVE ERGONOMICS**

The CEN 400 range of task chairs has consistently been our best-selling chair for the last 10 years because of its proactivity in the fight against bad back issues in the workplace.



#### **CEN 400**

Orthopaedic task chair can be fitted with dual density extra thick, split foam seat pad, lumbar pump, adjustable foldaway arms and seat slide.

#### Tested and certified to BS 5459

# Features and Options Height adjustable ri

- Height adjustable ratchet backrest
- Moulded seat foam for increased comfort and longevity.
- ISB (Independent Seat and Back adjustment).
- · Extra high back combined with large seat.
- Optional fixed, height adjustable or height adjustable fold down arms.



# **CEN R404**Extra high back ergonomic task chair ISB

# Accessories Neckrest Split density foam seat Coccyx cut-out



# **CEN MESH**

The 700 Mesh has the combination of a stylish and breathable mesh back with ergonomic features and easy adjustment.







**CEN 700 -** Operators chair with no arms

CEN 700 AA - Operators chair with height adjustable arms



## TASK SEATING



Stylish ergonomic task chairs available from stock in camira fabrics with made-to-order fresh vinyl options.

Permanent Contact Back (PCB) and Independent Seat and Back (ISB) tilt action provides assured user comfort.

#### **High Back ISB**



Fabric

**JXERGOB** 

**High Back ISB** 



SH40 No arm

SH43 Fixed

**SH44** Adjustable

**High Back ISB** 



Vinyl

**JH40** No arm

JH43 Fixed

Vinyl

JH44 Adjustable

#### **Medium Back PCB**



Fabric Vinyl

**VM10** No arm

VM11 Fixed

VM12 Adjustable

### **High Back PCB**



Fabric Vinyl

VH10 No arm

VH11 Fixed

VH12 Adjustable

#### Mesh Back PCB



Fabric

Vinyl

**AH10** No arm

AH11 Fixed

**AH12** Adjustable

## **ERGONOMIC CHAIRS**

**CEN 9000** 



Designed to provide the user with the ultimate level of postural support with sculptured seat and back cushions, makes it an ideal choice for those with back problems. The fit of the chair can be enhanced by additional options including seat depth adjustment, inflatable lumbar, inflatable thoracic and a choice of arms with height adjustable as standard although a multifunctional arm pad may be fitted.

For the ultimate postural support a coccyx cut out can be incorporated into the seat design. Possibly the most unique addition is the AirTech® seat board, a body responsive seat support that moulds and adapts to your every movement.

Every individual is unique in their proportions, which is why we developed a range of back heights within the Ergonomic range.

The mid back variation is built with a laminated core; the 9000 Series is available with an upholstered outer and inner back.

#### **CEN 9000**

Complete with fold down arms, AirTech® seat, inflatable lumbar, seat slide with synchro mechanism.



## **CEN 9500**

The expansion of the Ergonomic range has led to the creation of the ultra high back, to offer the user the ultimate in support and comfort. Developed with a laminated core structure for additional strength, the 9500 series features a fully upholstered back.







INFLATABLE
LUMBAR & THORACIC
By using the
pneumatic pump, the
lumbar or thoracic can
be inflated or deflated
as required to meet
individual user
requirement.



AIRTECH® SEAT BOARD

A push of the button allows air to flow through the two way valve; this enables the seat to move as you move and moulds to your natural shape.

**CEN 9500** 

Complete with fold down arms, AirTech® seat, inflatable lumbar, seat slide with synchro mechanism and in latable thorax.

# **MULTI-PURPOSE SEATING**



Flexible, stackable and affordable seating solutions for use throughout the workplace in waiting, visitor, conference and breakout environments.

#### **Taurus Fabric Stackable**



TA440002 - BLKLEG No arms

TA440003 - BLKLEG Arms

TA440004 - BLKLEG Tablet

#### **Plastic Stackable**



**TA440002 -** P No arms

**TA440003 -** P Arms

**TA440004 -** P Tablet

#### **Beechwood Chairs and Stools**



CH2012 B-C



HS2010 B-C

#### **Beam Seating**



**TA4 - P - B2** 2 seat

**TA4 - P - B3** 3 seat

TA4 - P - B3 - T 2 seat plus table

**TA4 - P - B4** 4 seat

TA4 - P - B4 - T 4 seat plus table

# **MULTI-PURPOSE SEATING**



Multi-purpose seating lends itself perfectly to large scale conferencing, meeting rooms and single use application.

#### **Features and Options**

- Vinyl or fabric available on upholstered chairs
- Robust structure and elegant lines compliment any environment.
- Available in eight plastic colours.
- Dual linking/vertical stacking feature

#### Seat and Back Colours Available

White, Grey, Black, Blue, Green, Red, Orange and Cream



Stacking aid



Dual link and stacking features

#### **All Plastic**



**ZL1** 4 leg



**ZLA** 4 leg with arms



ZLART (RH)
ZLALT (LH)
4 leg with arms
and writing tablet

#### **Upholstered Seats**



**ZL1SP** 4 leg



**ZLASP** 4 leg with arms



ZLARTSP (RH)
ZLALTSP (LH)
4 leg with arms and writing tablet

# **Fully Upholstered**



**ZL1BP** 4 leg



ZLABP ZLARTSP (RH)
Castors with arms ZLALTSP (LH)



ZLARTSP (RH)
ZLALTSP (LH)
4 leg with arms
and writing tablet

# **HEAVY DUTY SEATING**

Available in both vinyl and fabric (priced in band I fabric / vinyl).





110C 4 Leg chair with curved front legs (stackable)



**110SWT**4 Leg chair with swivel writing tablet (fits either side)



**120SM** 4 Leg chair with moulded arms



**210S** 4 Leg chair (stackable)



**220M**4 Leg chair with moulded arms



**230** Cantilever chair



**240M**Cantilever chair with arms



**310S** 4 Leg chair (stackable)



**340M**Cantilever chair with moulded arms

# **SOFT SEATING**

#### **Alto Modular**









ALT50001 - Chair	
<b>ALT50004 -</b> Armchair	
<b>ALT50005 -</b> L/H Arm	
<b>ALT50006 -</b> R/H Arm	

Fabric

OSL5001 - Armchair
OSL5002 - 2 Seater Sofa
OSL5003 - 3 Seater Sofa





## **TILT TOP TABLES**



Robust construction and a simple tilt facility. Fully mobile tables for easy reconfiguration. The tables can be stored by a single person.

Available with a choice of silver or white end frames.

Overall height 727mm with 25mm tops.

#### Rectangular - 700mm Deep

DRMT 187Z	1800x700
DRMT 167Z	1600x700
DRMT 147Z	1400x700
DRMT 127Z	1200x700
DRMT 107Z	1000x700

#### Rectangular - 800mm Deep

DRMT 188Z	1800x800	
DRMT 168Z	1600x800	
DRMT 148Z	1400x800	
DRMT 128Z	1200x800	
DRMT 108Z	1000x800	

#### Trapezium - 1400mm

DTMT 147	1400x700x700
1	1 <del>4</del> (1)   1

#### Trapezium - 1600mm

DTMT 167	1600x800x800

#### Semi-Circular - 1400mm

DSMT 14Z ø 1	400x700
--------------	---------

#### Semi-Circular - 1600mm

DSMT 1		008x

#### Circular

DCMT 10Z	ø 1000
DCMT 12Z	ø 1200

# Suspended Modesty Panels - Fits To Appropriate Table Beams

DRCPW 18	1750x300	
DRCPW 16	1550x300	
DRCPW 14	1350x300	
DRCPW 12	1150x300	

#### **Table Connector Set**

Conlink



# **EVERYDAY BENCH DESKING**



Everyday Bench Desking offers a simple yet practical working solution for the modern everyday office. This versatile range gives a strong clean image in a crisp design which delivers intelligent results.





## 2 Person Rectangular Desk Back to Back -1600mm deep

EVFBCD18-2	1800w
EVFBCD16-2	1600w

EVFBCD14-2 1400w EVFBCD12-2 1200w



Desk Back to Back -	
600mm deep	

EVFBCD18-4 3600w EVFBCD16-4 3200w EVFBCD14-4 2800w EVFBCD12-4 2400w



EVFBCD18-6 5400w EVFBCD16-6 4800w EVFBCD14-6 4200w EVFBCD12-6 3600w







## Rectangular Desk 800mm deep


EVFBCS18-1	1800w
EVFBCS16-1	1600w
EVFBCS14-1	1400w
EVFBCS12-1	1200w

#### 2 Person Rectangular Desk Side by Side -800mm deep

EVFBCS18-2 3600w EVFBCS16-2 3200w EVFBCS14-2 2800w EVFBCS12-2 2400w

## 3 Person Rectangular Desk Side by Side -800mm deep

EVFBCS18-3	5400w
EVFBCS16-3	4800w
EVFBCS14-3	4200w
EVFBCS12-3	3600w



#### Fabric Screen 400mm high

	•
EVFBFU18	1800w
EVFBFU16	1600w
EVFBFU14	1400w
EVFBFU12	1200w



#### Fabric Screen with Tool Rail 400mm high

	_
EVUST0418	1800w
EVUST0416	1600w
EVUST0414	1400w
FVUST0412	1200w

#### **Metal Mobile Pedestal**



METMP 565

# Double Horizontal Cable Basket

FBDA18	1800w	
FBDA16	1600w	
FBDA14	1400w	
FDDA14	140000	
	1200	
FBDA12	1200w	

# Single Horizontal Cable Basket

FBBA18	1800w	
FBBA16	1600w	
FBBA14	1400w	
FBBA12	1200w	

#### **Wood Mobile Pedestal**



CONMP 631h









# EVERYDAY DESKING

Everyday offers a straightforward range of shapes and sizes for the ever-demanding office environment.





#### **Wave Desk**

Available left and right hand 1000/800d x 730mm

EVSSW18 L or R 1800mm EVSSW16 L or R 1600mm EVSSW14 L or R 1400mm EVSSW12 L or R 1200mm



#### **Workstation Radial**

Available left and right hand 1170/730d x 730mm

EVASRS18 L or R 1800mm EVASRS16 L or R 1600mm EVASRS14 L or R 1400mm



#### **Rectangular Desk**

800 x 730mm

EVAS18 1800mm EVAS16 1600mm EVAS14 1400mm EVAS12 1200mm EVAS10 1000mm EVAS8 800mm



**Wave Screen** 

420/230mm

EVWV180 Fabric screen 1800mm EVWV160 Fabric screen 1600mm EVWV140 Fabric screen 1400mm EVWV120 Fabric screen 1200mm



Rectangular Screen

400mm

EVS18 Fabric screen 1800mm EVS160 Fabric screen 1600mm EVS140 Fabric screen 1400mm EVS120 Fabric screen 1200mm





#### **Double Door Cupboard**

EVSDRS7 730mm high EVSDR12 1200mm high EVSDR16 1600mm high EVSDR20 2000mm high



**EVONDH8**Desk high pedestal 430x800mm



**EVSST16** 

Medium tambour unit 1600mm high Includes 1 shelf




**EVONDH6**Desk high pedestal 430x600mm



**EVSMP3**Mobile pedestal
3 drawer

# **LIBERTY** Sit / Stand Desking



Liberty squared desks are a versatile sit/stand option featuring scalloped tops for easy cable management and integral cable control.

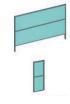
An optional end frame infill panel maintains a sleek aesthetic while doubling as a cable riser. Designed to accept desk top accessories and available with a selection of control panels. Liberty desking makes sharing back to back components simple.

#### **Liberty Squared Desking**

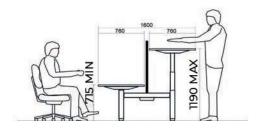
HBS2016	2000x1600
HBS1816	1800x1600
HBS1616	1600x1600
HBS1416	1400x1600
HBS1216	1200x1600

#### **Separator Screen - Fabric**

VSFG2014	2000x1400
VSFG1814	1800x1600
VSFG1614	1600x1400
VSFG1414	1400x1400
VSFG1214	1200x1400

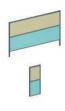






#### **Acrylic Separator Screen**

VSFG2014	2000x1400
VSFG1814	1800x1600
VSFG1614	1600x1400
VSFG1414	1400x1400
VSFG1214	1200x1400



# **ADJUSTABLE DESKS** Electric



#### **Liberty Desk**

- Height range 715mm to 1190mm.
- · Available in rectangular & wave footprints.
- · Accepts horizontal cable management.



- Height range 645mm to 1295mm.
- · From compact forms to larger spans.
- Sit / Stand can be used independently or positioned in clusters, giving both individuals or teams the ability to finetune their levels.

Switching between sitting and standing postures throughout the day can help reduce the physical stresses on your body, keep you active at work, and improve your productivity. Research suggests that we should be standing for at least two hours, per day or 20 minutes per hour. With a standing desk you can make this change as simple as possible.

Rectangul	ar Desk	Liberty	Agi Lite	
HDS18	1800x800			
HDS16	1600x800			
HDS14	1400x800			
HDS12	1200x800			
Right Hand	d Wave			
HDWR18	1800x800x1000			
HDWR16	1600x800x1000			
HDWR14	1400x800x1000			
HDWR12	1200x800x1000			)
Left Hand	Wave			
HDWL18	1800x800x1000			
HDWL16	1600x800x1000			
HDWL14	1400x800x1000			
HDWL12	1200x800x1000			

# **MULTI-PURPOSE TABLES**

A range of multi-purpose tables with fully-welded steel frames that combine simplicity with strength and stability.

- · Available in a selection of footprints.
- Rectangular tables can be spirally stacked.
- · 25mm MFC top panels.



#### Rectangular 800mm Deep

STC188Z	1800x800
STC168Z	1600x800
STC148Z	1400x800
STC138Z	1300x800
STC128Z	1200x800
STC108Z	1000x800
STC088Z	800x800

#### **Trapezium**

TT188Z	1800x800x1000
TT168Z	1600x800x800
TT147Z	1400x700x700
TT128Z	1200x800x400
TT126Z	1200x600x600

#### Rectangular 700mm

STC187Z	1800x700
STC167Z	1600x700
STC147Z	1400x700
STC137Z	1300x700
STC127Z	1200x700
STC107Z	1000x700
STC087Z	800x700
STC077Z	700x700

#### Semi-Circular

STC18Z	1800x900	
STC16Z	1600x800	
STC14Z	1400x700	
STC12Z	1200x600	



#### Rectangular 600mm

STC186Z	1800x600
STC166Z	1600x600
STC146Z	1400x600
STC136Z	1300x600
STC126Z	1200x600
STC106Z	1000x600
STC086Z	800x600
STC187Z	600x600

#### Circular

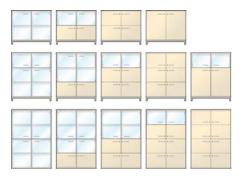
FTC16Z	1600	
FTC14Z	1400	
FTC12Z	1200	
FTC10Z	1000	
FTC08Z	800	



# **MODULAR STORAGE**

Modular storage shelving units are either open fronted or come with lockable doors to suit the users' needs.





Storage unit configurations showing alternative door arrangements. All wooden doors have a suited key system with optional master keys.

#### **Open Fronted Storage**

BOF18Z	8 Compartments	1200x400x1816
BOF14Z	6 Compartments	1200x400x1400
BOF10Z	4 Compartments	1200x400x984

#### Shelf





# **CABINETS & STORAGE UNITS**



FC4	4 Drawer	480x600x1352
FC3	3 Drawer	480x800x1037
FC28	2 Drawer	480x800x727
FC2	2 Drawer	480x600x727

#### 2 Drawer Side Filing Units - 800mm Wide

SFU8	520 Top	800x800x727
SFU86	600 Top	800x600x727
SFU8	800 Ext Top	800x520x727



Accepts 2 rows of A4 files

SUB16Z	2 Tier	1600x320x727
SUB12Z	2 Tier	1200x320x727
SUB10Z	2 Tier	1000x320x727
SUB08Z	2 Tier	800x320x727
SUB06Z	2 Tier	600x320x727

#### **Open Fronted Bookcase Shelving**

Accepts rows of A4/foolscap lever arch & box files

B5Z	5 Tier	800x350X2120	*
B4Z	4 Tier	800x350X1710	
B3Z	3 Tier	800x350X1300	
B2Z	2 Tier	800x350X890	

#### **Bookcase Shelving with Locking Doors**

Accepts rows of A4/foolscap lever arch & box files

B5DZ	5 Tier	800x350X2120	*
B4DZ	4 Tier	800x350X1710	
B3DZ	3 Tier	800x350X1300	
B2DZ	2 Tier	800x350X890	

#### **Wall Fixing Brackets**

BWFB Wall fixing brackets











<sup>\*</sup> Requires wall fixing for stability

# **FILING**

#### **Filing Cabinet**

#### Features

- Drawers run on smooth ball-bearing slides
   with a positive door close
- · Hardwearing textured paint finish
- Fully extending drawers for easy access to contents
- Robust fully welded carcase
- · Anti-tilt safety device
- · Lockable
- · Available in Goose Grey or Coffee / Cream
- · 7 year guarantee

#### **Stationery Cupboard**

#### **Features**

- · Attractive hardwearing textured paint finish
- · Robust fully welded carcase
- Dual purpose shelves to accommodate under shelf filing
- · Cupboards supplied complete with shelves
- · Available in Goose Grey or Coffee / Cream
- 7 year guarantee





FCAB2	2 Drawer	470x622x711	E40A01	2 Door cupboard 1 shelf	1000h
FCAB3	3 Drawer	470x622x1016	E702A04	2 Door cupboard 4 shelves	1980h
FCAB4	4 Drawer	470x622x1321	E198P1	Additional dual purpose sh	elf - black



#### **Side Tambour Units**

1000x470mm

YETB1007/1S	Tambour unit with 1 shelf	693h
YETB1010/1S	Tambour unit with 1 shelf	1000h
YETB1012/2S	Tambour unit with 2 shelves	1270h
YETB1019/4S	Tambour unit with 4 shelves	1970h
BUR	Lateral Filing Rail	

Tambour units come in 4 heights with adjustable levelling feet providing 15mm adjustment.

## SHOCKPROOF LOCKERS



Easy to clean lockers that stand up to heavy use whilst looking stylish. Fitted with 10mm solid grade laminate, the doors are strong and resilient. They withstand knocks and scrapes that would leave other lockers with dents and scratches.

Impact Resistant · Graffiti Resistant · Wear Resistant · Moisture Resistant



#### STEEL CARCASE WITH LAMINATE

Size: 1780x305x390mm Code Doors

LAM1215/1PO		
LAM1215/2PO	2	
LAM1215/3PO	3	
LAM1215/4PO	4	



- High quality powder coated steel lockers.
- Non-combustible.
- Can increase or sustain any fire within their proximity.
- Approved to European Standard -EN 13501-1: 2007 +A1: 2009 relating to fire performance.
- Available in a wide range of door colours, door tiers and lock options.



#### **ALL STEEL WITH AUTUMN COLOURS**

Size: 1780x305x390mm Code Doors

COGC	D0015	
A701215	single	
A701215/2	2	
A701215/3	3	
A701215/4	4	
A701215/5	5	
A701215/6	6	





#### All STEEL WITH STANDARD COLOURS

Locker size: 1780x305x305mm

Code	Doors	1-
701212	Single	
701212/2	2	
701212/3	3	
701212/4	4	
701212/5	5	
701212/6	6	
701212/8	8	
701212/16	16	

# LOCK OPTIONS Standard locks included





5150

6185

## Additional upgrades available





**TYPE L** 79169

**TYPE P** 30123

#### ALL STEEL LOCKERS WITH STANDARD COLOURS

Code		oor	rs Size	
701818 C/D	Clean & Dirty	1	1780x460x460	
701855 PO	Police	1	1780x460x550	





#### **Head Office**

Unit 2 Andrews Court Andrews Way Barrow in Furness LA14 2UE

#### **Bristol Office**

Unit 1 West End Trading Estate Blackfriars Road Nailsea North Somerset BS48 4DJ

#### **London Office**

Store Street London WC1E 7BT

#### centric-office.co.uk

in linkedin.com/company/centric-office-solutions-Itd

# **Harrogate Office**

Unit C2 Crimple Court Harrogate North Yorkshire HG28PB

#### **Edinburgh Office**

Units M & N **Burnhouse Industrial Estate** Whitburn West Lothian EH47 OLQ

#### **Aberdeen Office**

Unit 4C Broadfold Business Centre Broadfold Road Bridge of Don Aberdeen **AB23 8EE**